

# Carbon Sequestration in Agro-Ecosystems

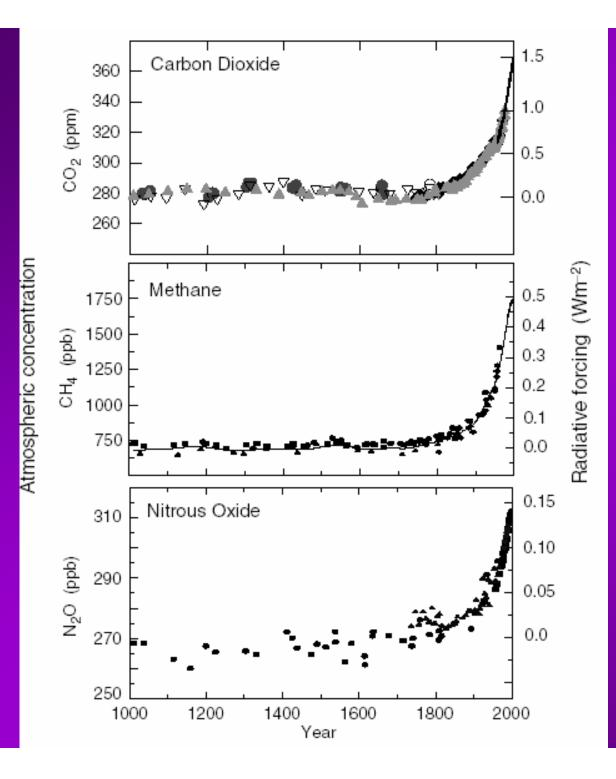
Charles W. Rice Soil Microbiologist Department of Agronomy



K-State Research and Extension



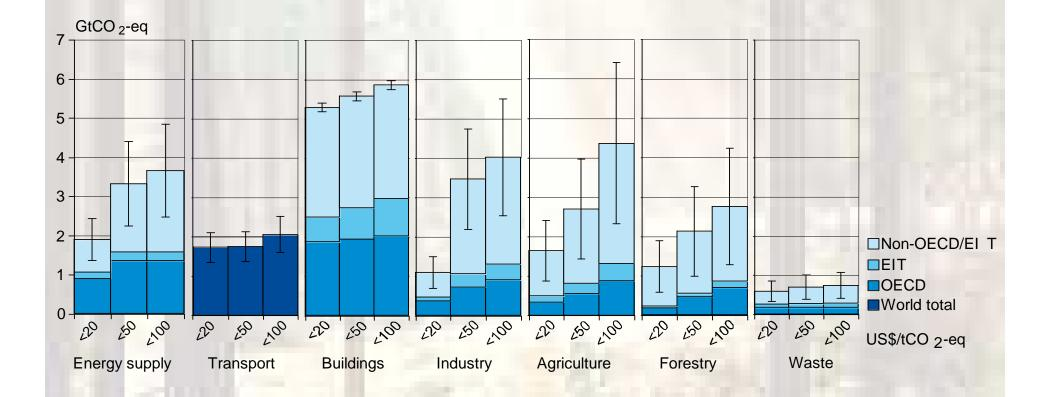




Atmospheric Concentrations of  $CO_2$ , Methane (CH<sub>4</sub>), and Nitrous Oxide (N<sub>2</sub>O) from 1000 A.D.

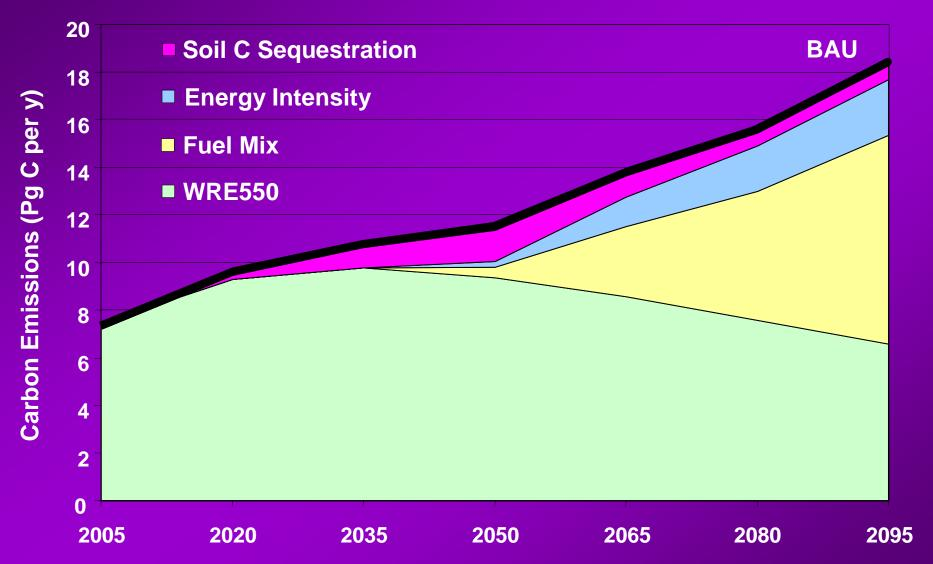
From IPCC (2001)

## Global economic mitigation potential for different sectors at different carbon prices



IPCC, 2007

#### Carbon Emissions Reductions: WRE 550 with Soil Carbon Sequestration Credits



From: Rosenberg, N.J., R.C. Izaurralde, and E.L. Malone (eds.). 1999. Carbon Sequestration in Soils: Science, Monitoring and Beyond. Battelle Press, Columbus, OH. 201 pp.

# Agriculture

- A large proportion of the mitigation potential of agriculture (excluding bioenergy) arises from soil C sequestration, which has strong synergies with sustainable agriculture and generally reduces vulnerability to climate change.
- Agricultural practices collectively can make a significant contribution at low cost
  - By increasing soil carbon sinks,
  - By reducing GHG emissions,
  - By contributing biomass feedstocks for energy use
- There is no universally applicable list of mitigation practices; practices need to be evaluated for individual agricultural systems and settings
  IPCC Fourth Assessment Report, Working Group III

# Agricultural management plays a major role in greenhouse gas emissions and offers many opportunities for mitigation

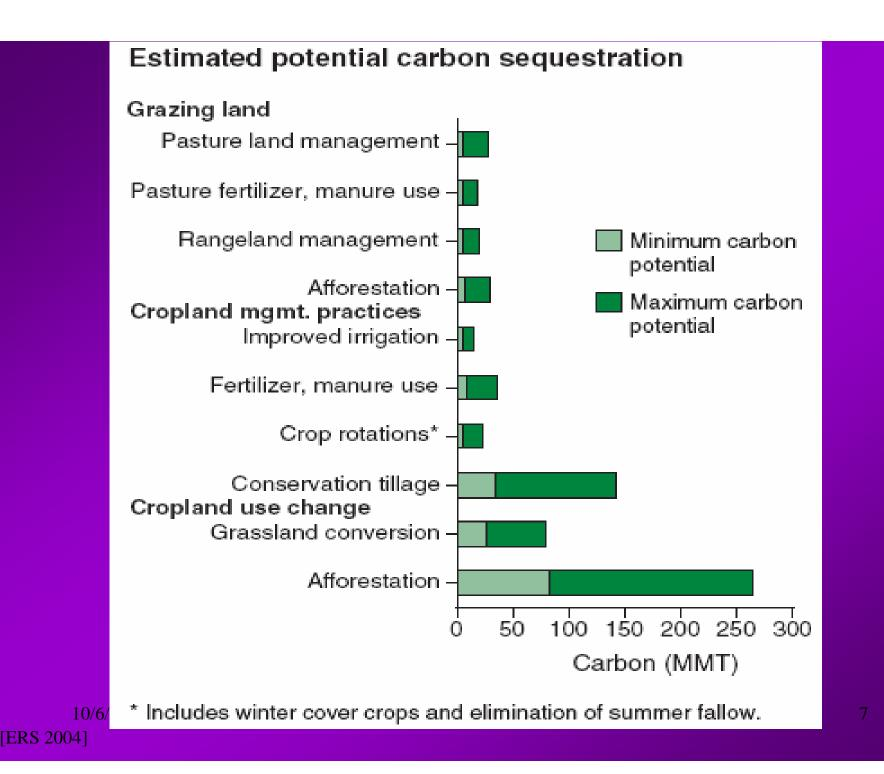
- Cropland
  - Reduced tillage
  - Rotations
  - Cover crops
  - Fertility management
  - Erosion control
  - Irrigation management

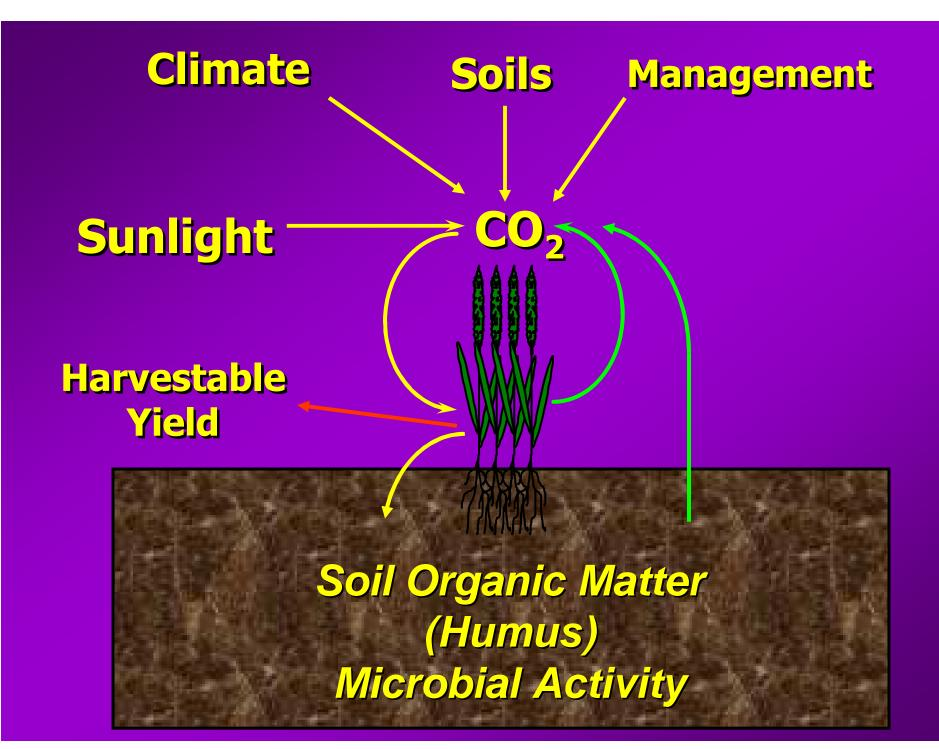


No-till seeding in USA

- Grasslands
  - Grazing management
  - Fire management
  - Fertilization







# Soil C Sequestration with conversion to No-tillage

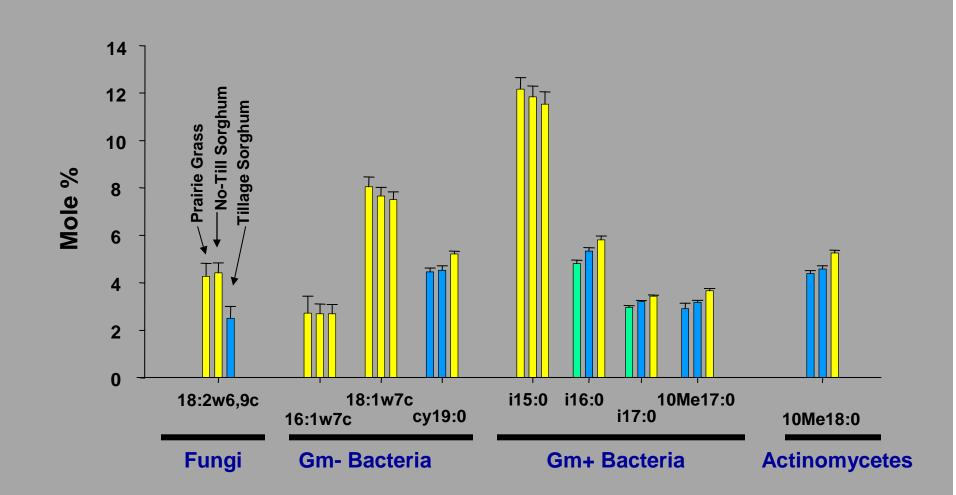
Site	Crop	MT C ha <sup>-1</sup> y <sup>-1</sup>	(Mt $CO_2/a/y$ )
CO & KS	Wheat	0-0.30	0-0.45
Kansas	Sorghum	0.088 – 0.605	0.13-0.90
KS, MI, OH	Maize	0.300 – 0.80	0.45-1.18
Kansas	Soybean	<0-0.128	0-0.19
Brazil		0.51-1.84	0.75-2.72
Global		0.57	0.84
Kansas	CRP	0.800	1.18

## Carbon sequestration rate over 29y (Fabrizzi and Rice 2008)

Treatment	C sequestration Rate (Mg C/ha/y)
No-till	0.384
Reduced-till	0.346
Tilled	0.269
Soybean	0.066
Sorghum	0.292
Wheat	0.487

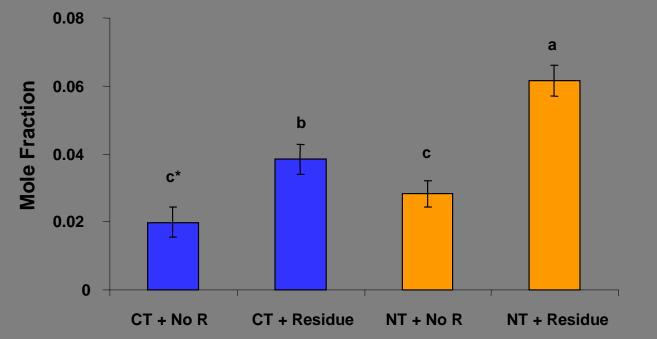
#### **Conservation of Soil Carbon** H<sub>2</sub>O Organic C Temperature **Microbial composition** and activity 0, **Hierarchy of importance Substrate Plant** characteristics quality Clay **Biological Physical Protection** factors **Disturbance Organics** Chemical Mineralogy Clay

#### Microbial community - Phospholipid fatty acid levels (0-5 cm depth)




Bars of the same color for a given PLFA biomarker are not different ( $p \le 0.10$ ). Lines are  $\pm 1$  standard error. • Fungal Role (18:2w6 biomarker)

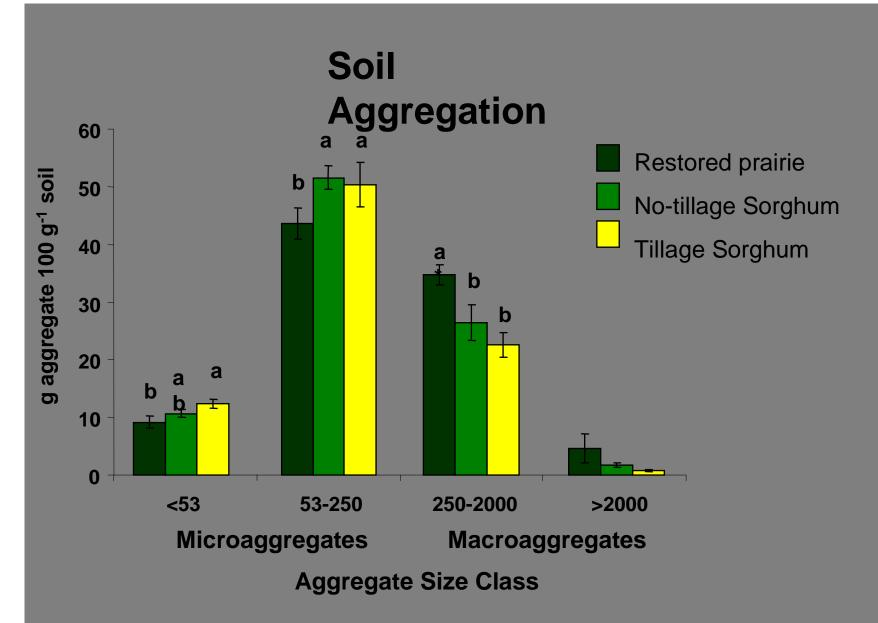
## Significant tillage X residue interaction (p<0.05)</li>



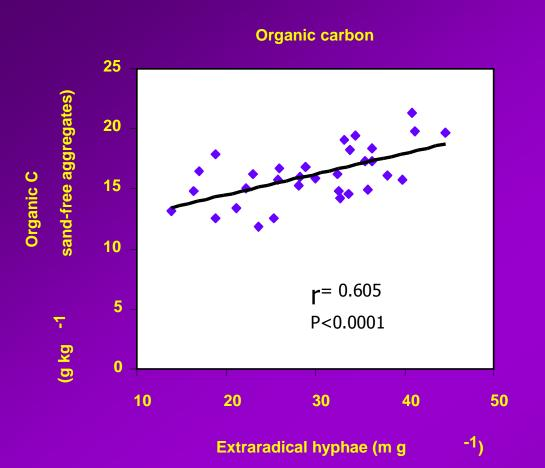
Frey et al. (1999) found greater fungal networks optically in NT as compared to CT for the same Soil. White and Rice, 2007




#### **Conservation of Soil Carbon** H<sub>2</sub>O Organic C Temperature **Microbial composition** and activity 0, **Hierarchy of importance Substrate Plant** characteristics quality Clay **Biological Physical Protection** factors **Disturbance Organics** Chemical Mineralogy Clay



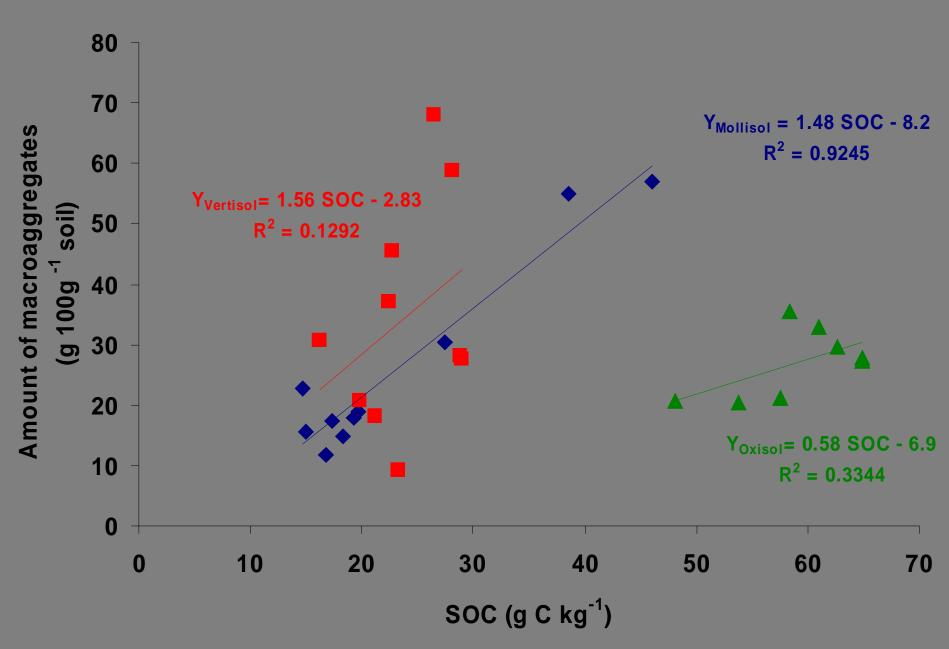
More macroaggregates were present in RP after 3 y, as compared to the agroecosystems. \*Bars with the same letter within size class are not different (p<0.05). Lines are  $\pm$  1 std error. White and Rice, 2007



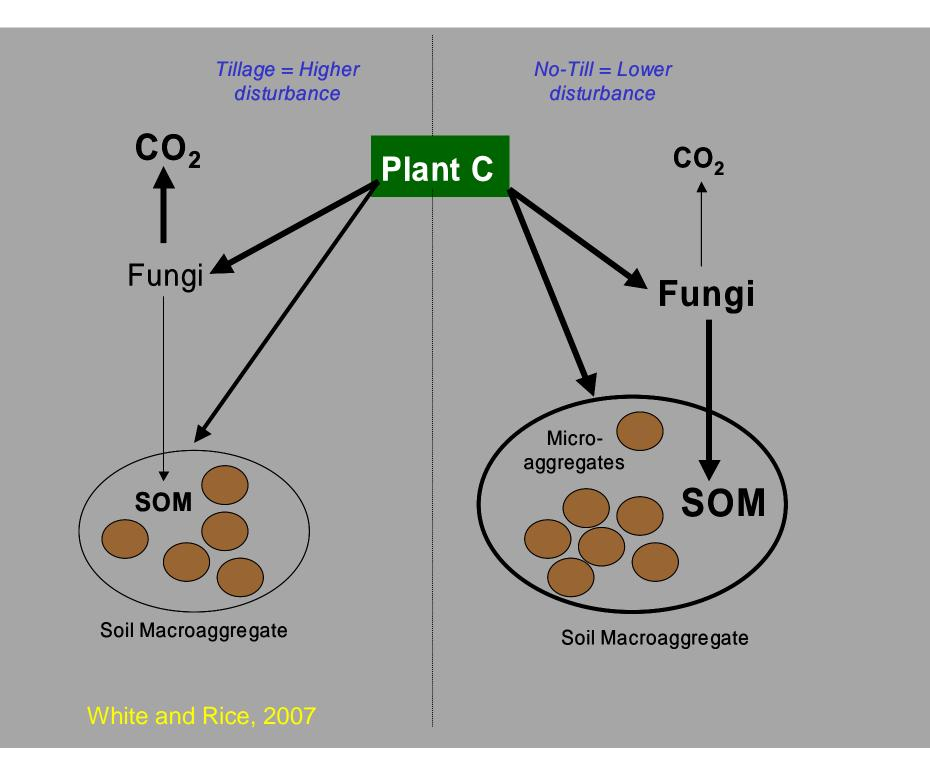


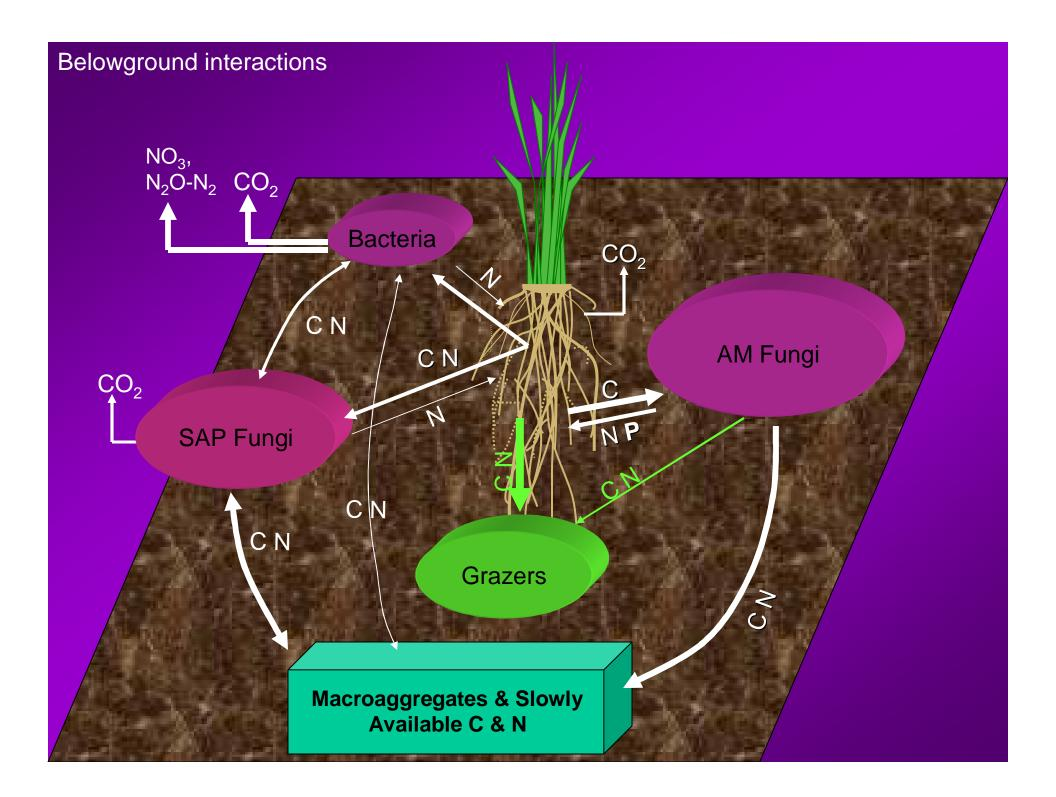
Increases in fungal hyphae increases the amount of carbon sequestered in the soil. Formation of soil aggregates physically protects soil carbon from decomposition.

Data from Wilson and Rice; Photo from Mike Miller and Julie Jastrow



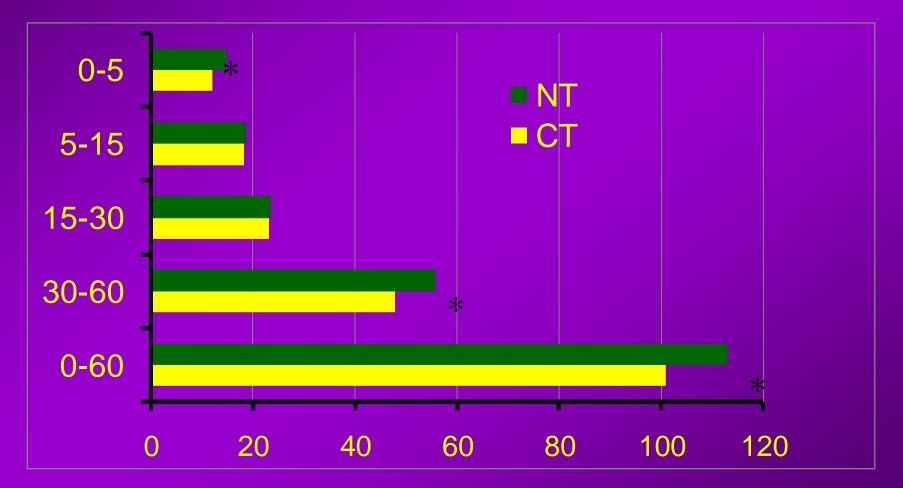
Fabrizzi, 2006

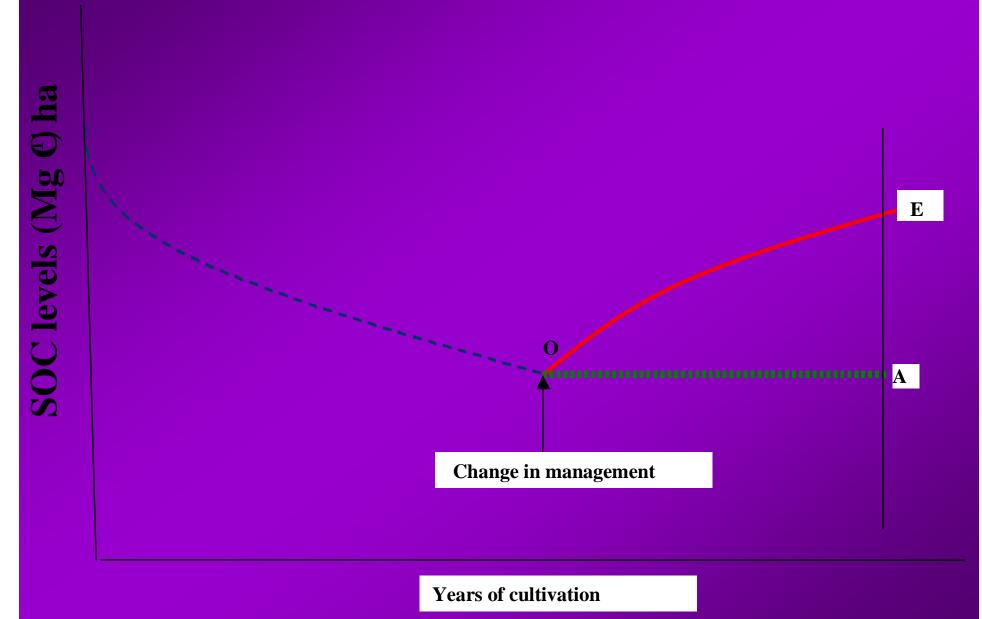




# Carbon Stocks and Depth

# Soil C stocks after 18 years






# Soil C sequestration rates for 15 years (Mg C/ha/y)

Depth	Fertilizer N Tilled	Fertilizer N No-till	Manure N Tilled	Manure N No-till
cm				
0-5	0.161	0.351	0.393	1.182
0-15	0.254	0.497	0.792	1.402
0-30	0.336	0.717	0.839	1.387
0-60	0.146	1.325	0.733	1.141

NT > Tilled What is baseline?



# Net effect of NT for 15 years NT (0-15y) –Till (0-15y)

Depth	No N	0.5 Fertilizer N	Fertilizer N	0.5 Manure N	Manure N
cm			Mg/ha/y		
0-5	0.187	0.450	0.190	0.468	0.789
0-15	0.182	0.371	0.243	0.402	0.610
0-30	0.174	0.311	0.381	0.417	0.548
0-60	-0.443	-0.191	1.179	0.961	0.408

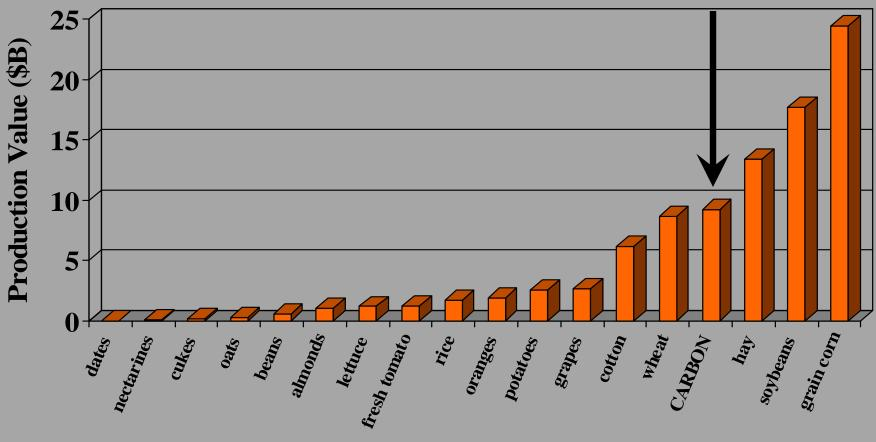
#### Relative Yield, Economic, and Sequestration Characteristics for adopting NT continuous Corn, NE Kansas

	NT
Mean Yield (bu/a) 86 CT	87.7
ΔNet Return (\$/a)	26.50
Δ Soil Carbon (tons/a/y)	0.465
Δ Total C Emissions (tons/a/y)	-0.0087
Δ Net Carbon (tons/a/y)	0.481
Soil C Value (\$/a/y) \$4.00 value	\$2.76

#### 10% additional income

#### Illustrative Ranking of Carbon as a Crop in U.S. Per Proposed GHG Limits in Senate Bill 280 (Lieberman-McCain) 1/12/07

#### Carbon at \$10/MT CO<sub>2</sub>e,



[Crop/S2009ce: USDA - National Agricultural Statistics Service – US Crop 28 Rankings - 1997 Production Year Ranking Based on Value of Production]

# So What is the Potential?

- Globally
  - It is estimated that soil has the potential to offset 30% of the annual CO<sub>2</sub> emissions
- United States
  - It is estimated that soil has the potential to offset 15% of the annual CO<sub>2</sub> emissions
  - Additional options for N<sub>2</sub>O and CH<sub>4</sub>
- The economic potential is ~30-50% of that value

#### Measurement, Monitoring and Verification

- Detecting soil C changes
  - Difficult on short time scales
  - Amount changing small compared to total C
- Methods for detecting and projecting soil C changes (Post et al. 2001)

Litter C

SOC = SOC + C + C

Light fraction

Soil organic C

- Direct methods
  - Field measurements
- Indirect methods
  - Accounting

**Post et al. (2001)** 

- -Stratified accounting
- -Remote sensin(
- -Models



Soil profile

# Summary

- Soil C sequestration
  - Available technology at low cost
  - Significant impact on emissions: "Bridge to the Future"
  - Need advancement in MMV to account for variability
- Agricultural soil C sequestration
  - Keeps land in production thus providing food security and rural economic development (no leakage)
  - Improves soil quality
  - In many cases increases profitability for the farmer
  - Provides other environmental benefits to society
    - Water quality (less runoff, less erosion)
    - Flood control
    - Wildlife habitat
  - May help adapt to climate change as well as mitigate
- Therefore a Win-Win Situation

Chuck Rice Phone: 785-532-7217 Cell: 785-587-7215 cwrice@ksu.edu



# Websites

www.soilcarboncenter.k-state.edu/ www.casmgs.colostate.edu/





K-State Research and Extension